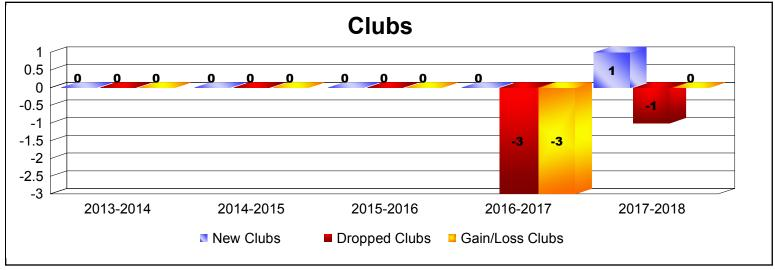
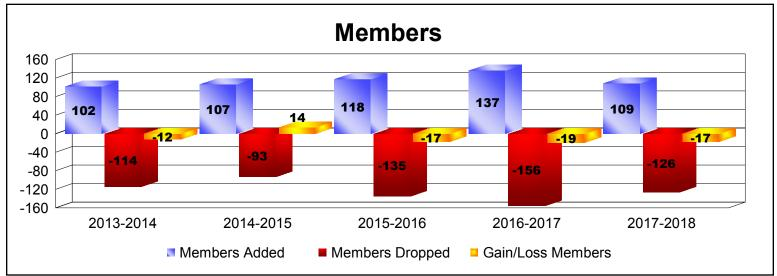
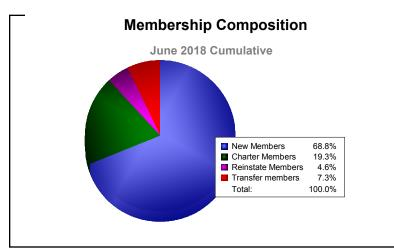
District 112 B

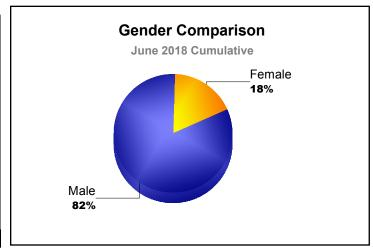
As of June 2018 Cumulative

Year	New Clubs	Dropped Clubs	Gain/ Loss Clubs	New Members	Charter Members	Reinstate Members	Transfer Members	Total Member Added	Total Members Dropped	Gain/ Loss Members
2013-2014	0	0	0	96	0	2	4	102	-114	-12
2014-2015	0	0	0	99	0	2	6	107	-93	14
2015-2016	0	0	0	108	0	5	5	118	-135	-17
2016-2017	0	-3	-3	94	6	2	35	137	-156	-19
2017-2018	1	-1	0	75	21	5	8	109	-126	-17
Average	0	-1	-1	94	5	3	12	115	-125	-10









MBR0065 Page 1 of 1 8/27/2018 9:22:40AM